

WE RAISE THE BAR. WE SET THE STANDARD.

Project Item Number Quantity

SL120LH/SL120LB

Spiral Mixer ith Attached Lifter

Univex Corporation



SL120LH / SL120LB SILVERLINE Spiral Mixers with Attached Lifter

Models:

> SL120LH: 265lbs (120Kg) Spiral Mixer

> SL120LB: 265lbs (120Kg) Spiral Mixer





Features:

- Stainless steel bowl, spiral dough hook, and shaft
- Separate bowl and agitator motors
- Has two speeds and reverse function
- Control board has separate timers for 1st and 2nd speed
- Mixer is equipped with built in lifter for lifting and discharge of mixed products
- Lifter can tilt machine to the right or left (must specify when ordering)
- Difference between H and B models is the height of the lifter (one for bench top and one for hoppers)
- Safety switches protect operator from injury if bowl lid is open
- Powerful belt drive provides low vibration, low noise, and economical maintenance for years of reliable service

Dough hook: 1st speed: 95rpm 2nd speed: 190rpm Bowl Speed: 15rpm

Warranty:

One year, on-site parts and labor



Univex Corporation www.Univexcorp.com

3 Old Rockingham Rd Salem, NH 03079 United States of America TEL: (800)258-6358 INTL TEL: (603)893-6191 FAX: (800)356-5614 INTL FAX: (603)893-1249

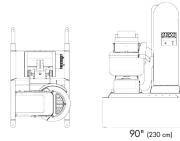





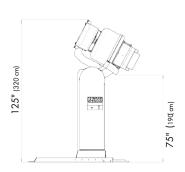
SILVERLINE Spiral Mixer with Attached Lifter

SL120LH / SL120LB


SL120LH





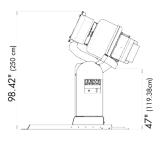


SL120LB









Transmission: Heavy duty low noise, low vibration belt drive.

Bowl Guard: Swings open for full access to bowl. Guard must be closed for mixer operation.

Controls: Control panel with manual timers. Seperate timers for high and low speed. Security key for manual use. Bowl reverse direction switch. Up and down buttons.

Plug Info: Hard wire with shutoff

Electrical Information (60Hz)										
Model	Standard Voltage	Phase	Spiral hp(kW)	Bowl hp(kW)	Lifter hp(kW)	Total hp(kW)	Sprial Amps	Bowl Amps	Lifter Amps	Total Amps
SL120LH	220	3	8 (6)	1 (.75)	3 (2.2)	12 (8.95)	27.20	4.48	13.00	31.68
SL120LH Optional	380	3	8 (6)	1 (.75)	3 (2.2)	12 (8.95)	13.5	2.24	6.5	15.9
SL120LB	220	3	8 (6)	1 (.75)	3 (2.2)	12 (8.95)	27.20	4.48	13.00	31.68
SL120LB Optional	380	3	8 (6)	1 (.75)	3 (2.2)	12 (8.95)	13.5	2.24	6.5	15.9

Shipping Information								
Model	Net Weight	Shipping Weight	Overall Dimensions					
SL120LH	3,527 lbs. (1,600Kg)	3,877 lbs. (1,759Kg)	91" (231.1cm) H x 96" (243.8cm) W x 60" (152.4cm) D					
SL120LB	2,866 lbs. (1,300Kg)	3,216 lbs. (1,459Kg)	67" (170cm) H x 96" (243.8cm) W x 60" (152.4cm) D					



Univex Corporation www.Univexcorp.com

3 Old Rockingham Rd Salem, NH 03079 United States of America TEL: (800)258-6358 INTL TEL: (603)893-6191 FAX: (800)356-5614 INTL FAX: (603)893-1249